XPower

PRELIMINARY SPEC



ATTENTION
OBSERVE PRECAUTIONS
FOR HANDLING
ELECTROSTATIC
DISCHARGE
SENSITIVE
DEVICES

Features

- PLCC-4 package.
- Single color.
- High luminance.
- High power, operating current @350mA.
- Suitable for all SMT assembly methods.
- Package : 500pcs / reel.
- Moisture sensitivity level : level 4.
- Patent pending.
- RoHS compliant.

Part Number: AA1010SY28ZC

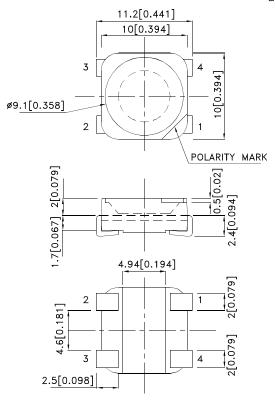
SUPER BRIGHT YELLOW

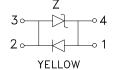


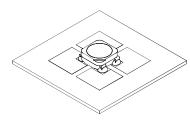
Applications

- •traffic signaling
- •backlighting (illuminated advertising, general lighting)
- •interior and exterior automotive lighting
- •substitution of micro incandescent lamps
- •portable light source (e.g. bicycle flashlight)
- •signal and symbol luminaire for orientation
- •marker lights (e.g. steps, exit ways, etc)
- •decorative and entertainment lighting
- indoor and outdoor commercial and residential architectural lighting

Package Dimensions







Notes

- 1. All dimensions are in millimeters (inches).
- 2. Tolerance is $\pm 0.25(0.01")$ unless otherwise noted.
- 3. Specifications are subject to change without notice.
- 4. The device has a single mounting surface. The device must be mounted according to the specifications.





 SPEC NO:DSAH7222
 REV NO: V.2
 DATE: MAR/31/2009
 PAGE: 1 OF 5

 APPROVED: WYNEC
 CHECKED: Allen Liu
 DRAWN: D.M.Su
 ERP:1201100044

Selection Guide

Part No.	Dice	Lens Type	luminous Intensity [2] lv(cd)@ 350mA		Фv (lm) [2] @ 350mA		Viewing Angle [1]
			Min.	Тур.	Min.	Тур.	201/2
AA1010SY28ZC	SUPER BRIGHT YELLOW (AlGalnP)	WATER CLEAR	5.7	9	12.5	23	120°

Notes

Absolute Maximum Ratings at Ta=25°C

Parameter	Symbol	Value	Unit	
Power dissipation	Pt	1.2	W	
Junction temperature	TJ	110	°C	
Operating Temperature	Тор	-40 To +85	°C	
Storage Temperature	Tstg	-40 To +85	°C	
DC Forward Current [1]	lf	350	mA	
Peak Forward Current [2]	lғм	500	mA	
Thermal resistance [1]	Rth	80	°C/W	

Notes

Electrical / Optical Characteristics at Ta=25°C

Parameter	Symbol	Value	Unit	
Wavelength at peak emission IF=350mA [Typ.]	λpeak	590	nm	
Dominant Wavelength IF=350mA [Typ.]	λdom [1]	588	nm	
Spectral bandwidth at 50%ΦREL MAX IF=350mA [Typ.]	Δλ	20	nm	
Forward Voltage IF=350mA [Min.]		2.0		
Forward Voltage Ir=350mA [Typ.]	VF [2]	2.5	V	
Forward Voltage IF=350mA [Max.]		3.0		
Temperature coefficient of λpeak I _F =350mA, -10°C≤ T≤100°C [Typ.]	TCλpeak	0.15	nm/°C	
Temperature coefficient of λdom I _F =350mA, -10°C≤ T≤100°C [Typ.]	TCλdom	0.13	nm/°C	
Temperature coefficient of VF IF=350mA, -10°C≤ T≤100°C [Typ.]	TCv	-2.0	mV/°C	

Notes

SPEC NO:DSAH7222 REV NO: V.2 DATE: MAR/31/2009 PAGE: 2 OF 5
APPROVED: WYNEC CHECKED: Allen Liu DRAWN: D.M.Su ERP:1201100044

^{1.} θ 1/2 is the angle from optical centerline where the luminous intensity is 1/2 the optical centerline value.

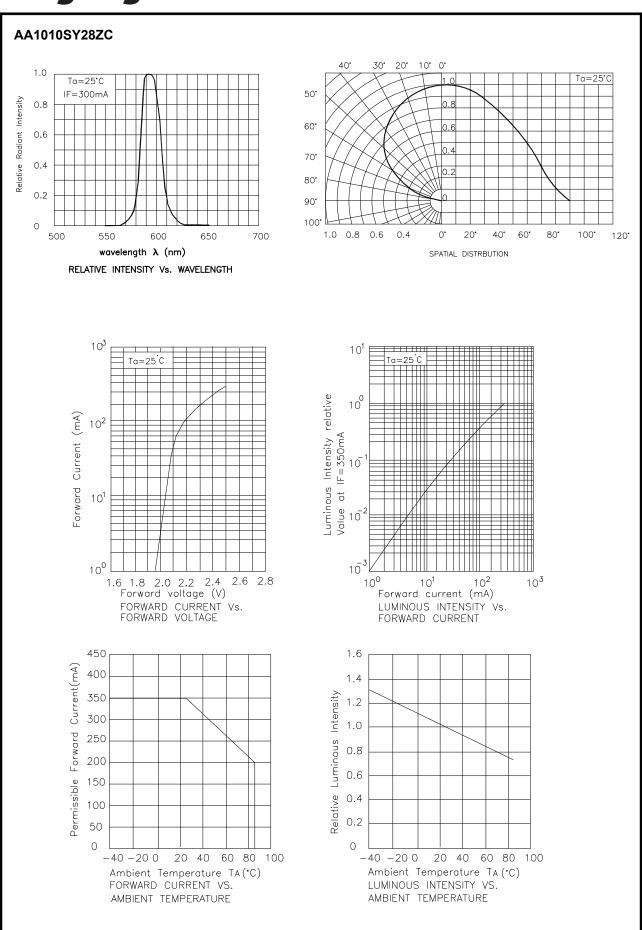
^{2.} Luminous intensity / luminous flux: +/-15%.

^{1.}Results from mounting on PC board FR4(pad size≥100mm² per pad), mounted on pc board-metal core PCB is recommend for lowest thermal Resistance.

^{2.1/10} Duty Cycle, 0.1ms Pulse Width.

^{1.}Wavelength: +/-1nm.

^{2.} Forward Voltage: +/-0.1V.



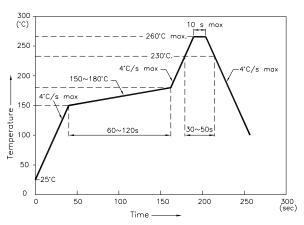
 SPEC NO:DSAH7222
 REV NO: V.2
 DATE: MAR/31/2009
 PAGE: 3 OF 5

 APPROVED: WYNEC
 CHECKED: Allen Liu
 DRAWN: D.M.Su
 ERP:1201100044

AA1010SY28ZC

Reflow soldering is recommended and the soldering profile is shown below. Other soldering methods are not recommended as they might cause damage to the product.

Reflow Soldering Profile For Lead-free SMT Process.



- NOTES:

 1. We recommend the reflow temperature 245°C(+/-5°C). The maximum soldering temperature should be limited to 260°C.
 - 2.Don't cause stress to the epoxy resin while it is exposed to high temperature.
 - 3. Number of reflow process shall be 2 times or less.

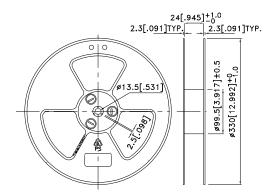
Recommended Soldering Pattern (Units: mm; Tolerance: ±0.1)

4 Solder Resist

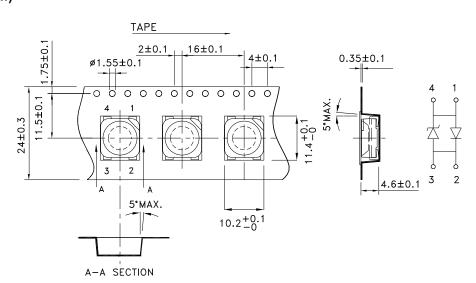
5.5

5.5

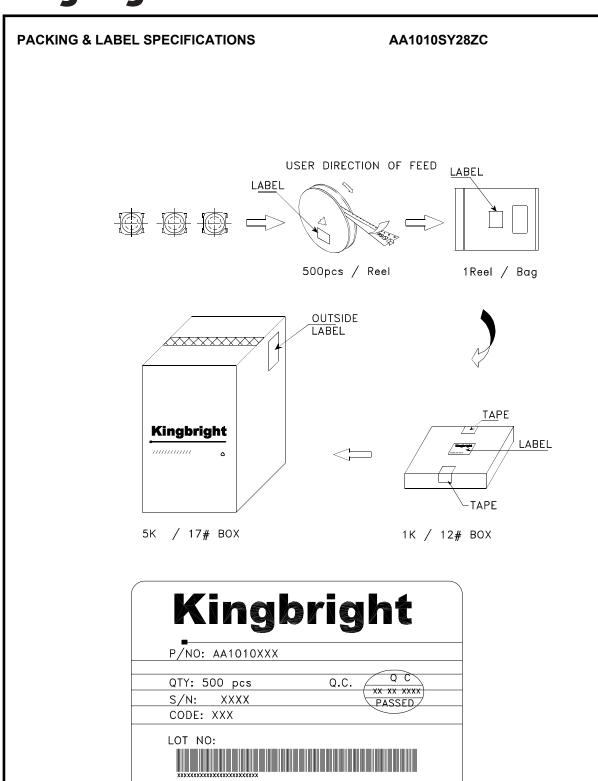
Reel Dimension



Tape Specifications (Units: mm)



SPEC NO:DSAH7222 **REV NO: V.2** DATE: MAR/31/2009 PAGE: 4 OF 5 APPROVED: WYNEC CHECKED: Allen Liu DRAWN: D.M.Su ERP:1201100044



SPEC NO:DSAH7222 APPROVED: WYNEC REV NO: V.2 CHECKED: Allen Liu DATE: MAR/31/2009 DRAWN: D.M.Su

RoHS Compliant

PAGE: 5 OF 5 ERP:1201100044